

HAWC 150-480V-E specs

Dimensions: 5.2'W x 7.3'L x 6.8'H Weight: 3.300 LBS

- 17,000 + CFM generated by fan
- In-line filter included (80 mesh, 177 micron)
- 15 HP, 480 VAC, 3-phase fan motor
- 11 HP, 480 VAC, 3-phase for booster pump
- 7,400 feet per minute fan outlet air velocity

THE DUST DEMOLISHER SHARED SPECS

Oscillator gives 30-360° of movement

Electronically controlled aiming for

Powered adjustable angle of throw

330° of powered position adjustment

Central lubrication where practical using

• 1,000' line of sight radio remote control

Single control point for "at machine"

-10 to +45° of height adjustment

oscillation function

Beka-Max components

operation

NOISE LEVEL

• 0 ft = 104 dBA

•12 ft = 93 dBA

THE DUST DEMOLISHER

GENERAL SPECIFICATIONS **WATER** SPECIFICATIONS

- 30 brass nozzles on primary water ring
- 6 brass nozzles on secondary soaking ring
- Separate ball valve control for each water ring
- Quick disconnect water inlet fitting 2" diameter
- Water boosted by 150 PSI after going through booster pump

POWER SPECIFICATIONS

- 1/4 HP, 480 VAC oscillator motor
- 1.0 RPM rotation speed for oscillation
- Rotation supported by gear driven slewing ring

1/2 HP, intermittent duty 120 VAC throw adjustment motor

PRIMARY (30) NOZZLE RING

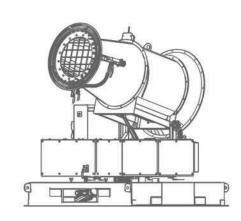
WATER PRESSURE (PSI)	40	60	80	100	120	140	150
WATER FLOW (GPM)	10.0	12.3	14.1	16.0	17.5	18.7	19.2

SECONDARY (6) NOZZLE RING

WATER PRESSURE (PSI)	40	60	80	100	120	140	150
STANDARD WATER FLOW (GPM)	22	25	29	32	34	37	38

WATER COVERAGE AND THROW

- COVERAGE: 65.000 sa ft
- THROW: 150 ft+

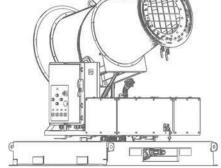


PRIMARY (30) NOZZLE RING

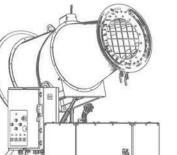
WATER PRESSURE (PSI)	40	60	80	100	120	140	150
WATER FLOW (GPM)	10.0	12.3	14.1	16.0	17.5	18.7	19.2

SECONDARY (6) NOZZLE RING

WATER PRESSURE (PSI)	40	60	80	100	120	140	150
STANDARD WATER FLOW (GPM)	28	32	36	40	43	46	48









HAWC 200-480V-E specs

Dimensions: 5.2'W x 7.3'L x 6.8'H Weight: 3,400 LBS

- 18,000+ CFM generated by fan
- In-line filter included. (80 mesh, 177 micron)
- 20 HP, 480 VAC, 3-phase fan motor
- 13 HP, 480 VAC, 3-phase booster pump
- 8,100 feet per minute fan outlet air velocity

WATER COVERAGE AND THROW

• COVERAGE: 115.700 sa ft • THROW: 200 ft+